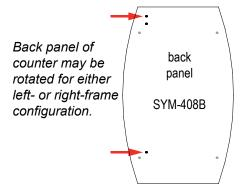
Order #XXXXX

SYM-408B Portable Backwall Counter

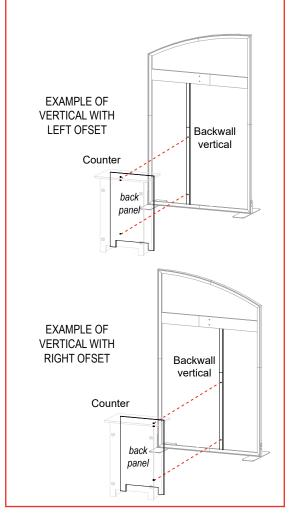
Back Panel Hole Placement

Holes on back panel of Counter are off-center to attach to backwall vertical.



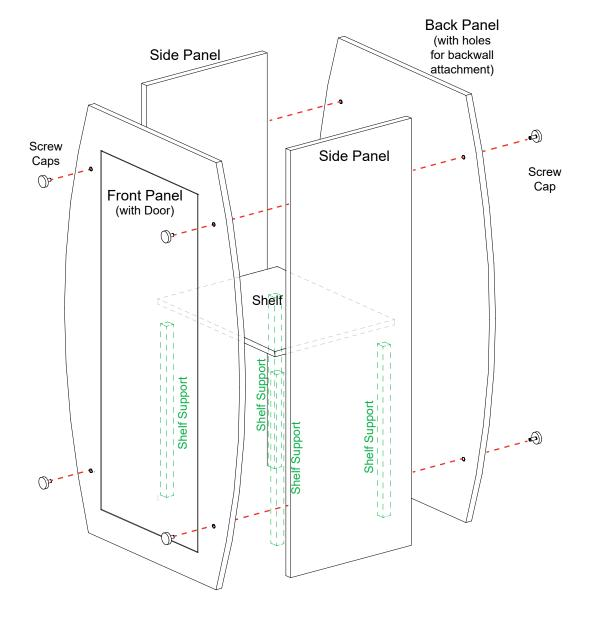
When assembling counter, align holes of back panel to vertical extrusion of backwall frame.

Counter should be *centered* on backwall frame when installed.

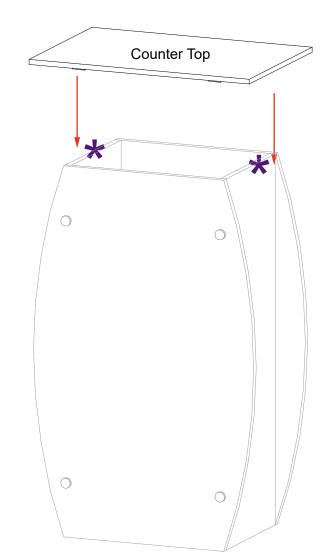


Steps:

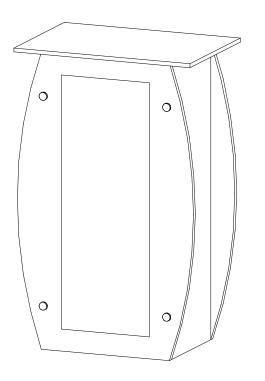
- 1) Use screw caps to secure side panels to front & back panels. Ensure holes of back panel are correctly aligned for backwall attachment.
- 2) Connect shelf supports with Velcro inside of panels, then place shelf on top of supports.
- 3) Attach Counter Top to assembled pedestal base. See Counter Top Attachment detail.



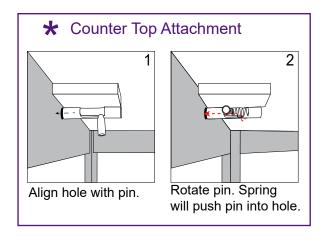




Pedestal Top Attachment



When assembled SYM-408B Backwall Counter







Top View of Each Level

